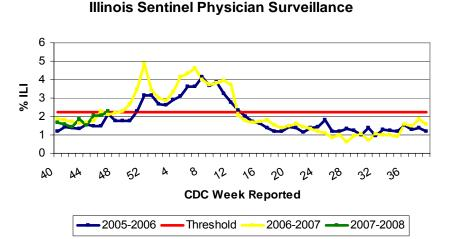


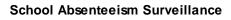
Illinois Department of Public Health Weekly Influenza Surveillance Report Week ending November 24, 2007¹. Influenza Activity Level: SPORADIC²

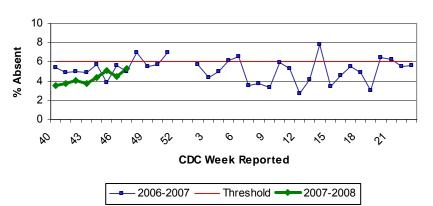
CDC Week	Sentinel Physicians	School Based Clinics	School Absences	Laboratory Confirmed Specimen
47	2.30%	1.26%	5.30%	0



School Based Clinics 3 2.5 2 1.5 1 0.5 0 2 ŝ N₀ 8 5 ო 6 9 2 \$ ~ ì 2ª N **CDC Week Reported** School Based Clinics

%الا





Illinois Physician Sentinel Data

- Weekly data reported from participating physicians attributing patient office visits to "influenza like illness" (ILI)³
- Age 0-4 235
- Age 5-24 149
- Age 25-64 125
- 65 + 38

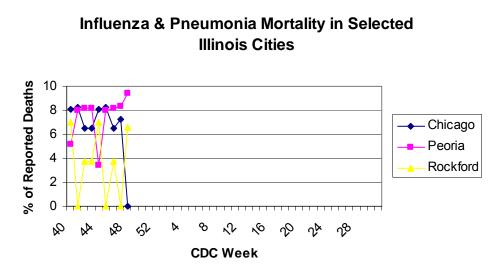
School Based Clinics

- Reports of students with influenza like illness (ILI) in selected clinics throughout the state
- Weeks 52 Week 1 represent holiday break

School Absenteeism Surveillance

- Selected schools throughout the state report student absence data, a surrogate indicator for influenza like illness during flu season (October – May)
- Weeks 52 Week 1 represent holiday break

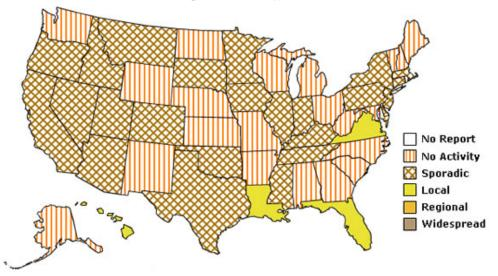
Illinois Department of Public Health Weekly Influenza Surveillance Report



Influenza & Pneumonia Mortality Surveillance

- Data from CDC 122 Cities Morbidity and Mortality Reporting System
- Reporting follows calendar year January through December
- All age groups represented
- No pediatric influenza/ pneumonia deaths have been reported this season

Weekly Influenza Activity Estimates Reported by State and Territorial Epidemiologists* Week Ending November 24, 2007 - Week 47



Laboratory Surveillance

- One laboratory specimen were submitted for testing, no isolates were positive for influenza
- Influenza A (H1)
 0
- Influenza A (H3)
 0
- Influenza A (unknown) 0
- Influenza B 0

National Influenza Surveillance

Four states have reported local influenza activity, 24 states sporadic activity, and 22 states, no activity.

*This map indicates geographic spread and does not measure the severity of influenza activity.

Other References/Resources:

- Centers for Disease Control and Prevention Influenza Website: http://www.cdc.gov/flu/weekly/fluactivity.htm
- Immunization Action Coalition Website: <u>http://immunize.org/</u>

¹Data in this report is provisional and will be updated weekly.

² No activity: No laboratory confirmed cases of influenza and no reported increase in cases of influenza like illness (ILI).

Sporadic: Small numbers of laboratory confirmed influenza cases or a single laboratory confirmed influenza in a single region of the state. **Local:** Outbreaks of influenza or increases in ILI and recent laboratory confirmed influenza in a single region of the state.

Regional: Outbreaks of influenza or increases in ILI and recent laboratory confirmed influenza in at least two but less than half the regions of the state.

Widespread: Outbreaks of influenza or increases in ILI cases and recent laboratory confirmed influenza in at least half the regions in the state.

³ Influenza like illness is defined as fever \geq 100°F and cough and or/ sore throat.