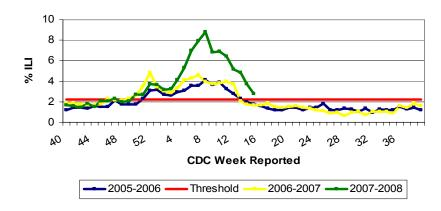


Illinois Department of Public Health Weekly Influenza Surveillance Report

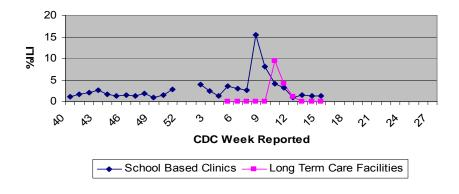
Week ending April 12, 2008¹. Influenza Activity Level: LOCAL²

CDC Week	Sentinel Physicians	School Based Clinics	Long Term Care Facilities	School Absences	Laboratory Confirmed Specimens
15	2.80%	1.34%	0%	4.18%	25

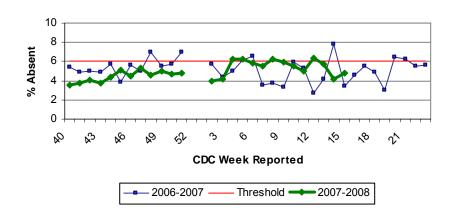
Illinois Sentinel Physician Surveillance



School Based Clincs and Long Term Care Facilities



School Absenteeism Surveillance



Illinois Physician Sentinel Data

- Weekly data reported from participating physicians attributing patient office visits to "influenza like illness" (ILI)³
- Age 0-4 138
 Age 5-24 162
 Age 25-64 207
 65 + 40

School Based Clinics

- Reports of students with influenza like illness (ILI) in selected clinics throughout the state
- Weeks 52 Week 1 represent holiday break

Long Term Care Facilities

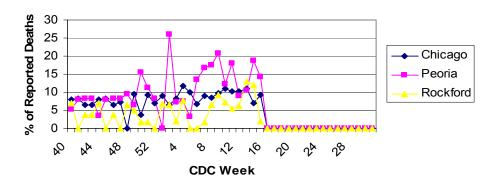
 Reports of residents with influenza like illness (ILI) in selected long term care facilities in the state

School Absenteeism Surveillance

- Selected schools throughout the state report student absence data, a surrogate indicator for influenza like illness during flu season (October – May)
- Weeks 52 Week 1 represent holiday break

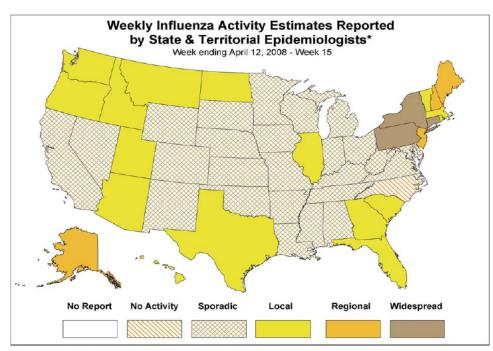
Illinois Department of Public Health Weekly Influenza Surveillance Report

Influenza & Pneumonia Mortality in Selected Illinois Cities



Influenza & Pneumonia Mortality Surveillance

- Data from CDC 122 Cities Morbidity and Mortality Reporting System
- All age groups represented
- Four pediatric influenza/ pneumonia deaths have been reported this season. One death remains under investigation



This map indicates geographic spread & does not measure the severity of influenza activity

Laboratory Surveillance

- Respiratory illness in military recruits at Naval Recruit Training Command Great Lakes was reported below expected levels this week
- Twenty-eight laboratory specimens were submitted for testing, 25 isolates were positive for influenza

Influenza A (H1) 0
Influenza A (H3) 2
Influenza A (unknown) 11
Influenza B 12

National Influenza Surveillance

 Three states have reported widespread influenza activity, 4 states regional activity, 16, local activity, twenty-six states, sporadic activity, and 1 state no activity.

Other References/Resources:

the state.

- Centers for Disease Control and Prevention Influenza Website: http://www.cdc.gov/flu/weekly/fluactivity.htm
- Immunization Action Coalition Website: http://immunize.org/

Widespread: Outbreaks of influenza or increases in ILI cases and recent laboratory confirmed influenza in at least half the regions in the state.

¹Data in this report is provisional and will be updated weekly.

² No activity: No laboratory confirmed cases of influenza and no reported increase in cases of influenza like illness (ILI).
Sporadic: Small numbers of laboratory confirmed influenza cases or a single laboratory confirmed influenza in a single region of the state.
Local: Outbreaks of influenza or increases in ILI and recent laboratory confirmed influenza in a single region of the state.
Regional: Outbreaks of influenza or increases in ILI and recent laboratory confirmed influenza in at least two but less than half the regions of

³ Influenza like illness is defined as fever ≥ 100°F and cough and or/ sore throat.