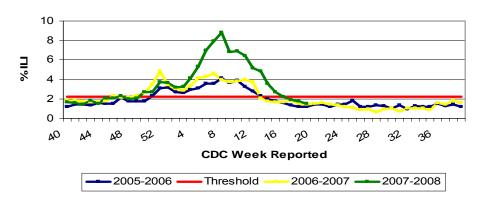


# Illinois Department of Public Health Weekly Influenza Surveillance Report

### Week ending May 10, 2008<sup>1</sup>. Influenza Activity Level: SPORADIC<sup>2</sup>

CDC Week	Sentinel Physicians	School Based Clinics	Long Term Care Facilities	School Absences	Laboratory Confirmed Specimens
19	1.47%	0.45%	0%	4.95%	1

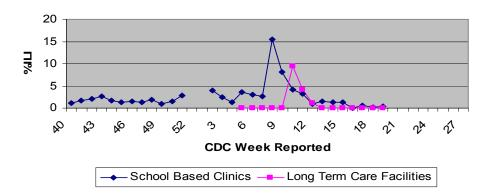
#### Illinois Sentinel Physician Surveillance



## Illinois Physician Sentinel Data Weekly data reported from the sentinel Data

- Weekly data reported from participating physicians attributing patient office visits to "influenza like illness" (ILI)<sup>3</sup>
- Age 0-4
  Age 5-24
  Age 25-64
  65 +
  21

## School Based Clincs and Long Term Care Facilities



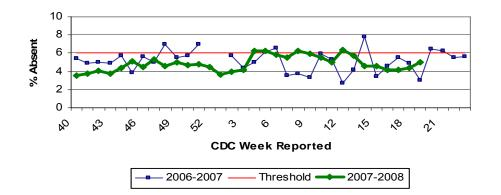
#### **School Based Clinics**

- Reports of students with influenza like illness (ILI) in selected clinics throughout the state
- Weeks 52 Week 1 represent holiday break

#### **Long Term Care Facilities**

 Reports of residents with influenza like illness (ILI) in selected long term care facilities in the state

#### School Absenteeism Surveillance

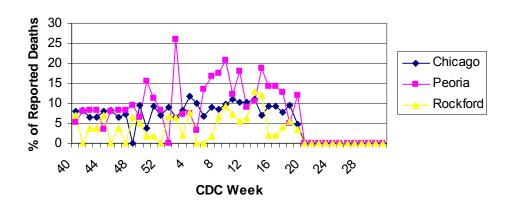


#### **School Absenteeism Surveillance**

- Selected schools throughout the state report student absence data, a surrogate indicator for influenza like illness during flu season (October – May)
- Weeks 52 Week 1 represent holiday break

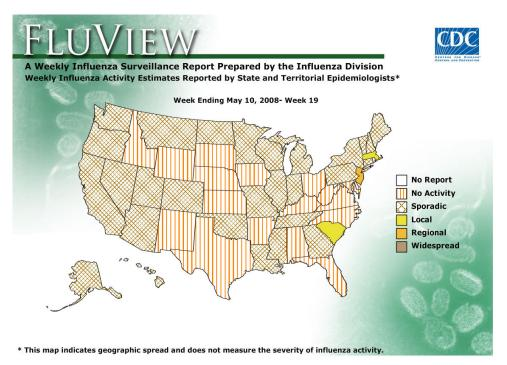
## Illinois Department of Public Health Weekly Influenza Surveillance Report

## Influenza & Pneumonia Mortality in Selected Illinois Cities



#### <u>Influenza & Pneumonia Mortality</u> Surveillance

- Data from CDC 122 Cities Morbidity and Mortality Reporting System
- All age groups represented
- Five pediatric influenza/ pneumonia deaths have been reported this season. One death remains under investigation



#### **Laboratory Surveillance**

- Respiratory illness in military recruits at Naval Recruit Training Command Great Lakes was reported below expected levels this week
- One laboratory specimen was submitted for testing, specimen was positive for influenza
- Influenza A (H1) 0
  Influenza A (H3) 1
  Influenza A (unknown) 0
  Influenza B 0

#### **National Influenza Surveillance**

 One state reported regional influenza activity, two states local influenza activity, 28 states sporadic activity, 19 states no activity.

#### Other References/Resources:

- Centers for Disease Control and Prevention Influenza Website: http://www.cdc.gov/flu/weekly/fluactivity.htm
- Immunization Action Coalition Website: <a href="http://immunize.org/">http://immunize.org/</a>

Widespread: Outbreaks of influenza or increases in ILI cases and recent laboratory confirmed influenza in at least half the regions in the state.

<sup>&</sup>lt;sup>1</sup>Data in this report is provisional and will be updated weekly.

<sup>&</sup>lt;sup>2</sup> No activity: No laboratory confirmed cases of influenza and no reported increase in cases of influenza like illness (ILI).
Sporadic: Small numbers of laboratory confirmed influenza cases or a single laboratory confirmed influenza in a single region of the state.
Local: Outbreaks of influenza or increases in ILI and recent laboratory confirmed influenza in a single region of the state.
Regional: Outbreaks of influenza or increases in ILI and recent laboratory confirmed influenza in at least two but less than half the regions of the state.

<sup>&</sup>lt;sup>3</sup> Influenza like illness is defined as fever ≥ 100°F and cough and or/ sore throat.