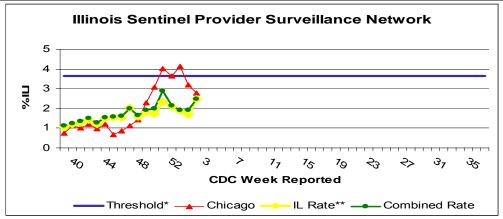
IDPH Weekly Influenza Surveillance Report Week ending January 24, 2009¹ Influenza Activity Level: LOCAL²



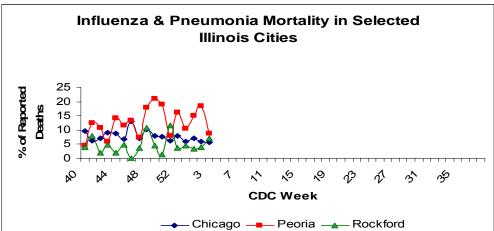
CDC Week	Sentinel Providers - %ILI	Lab Confirmed Specimens
3	2.50	10



Illinois Sentinel Provider Data

Weekly data reported from participating medical practitioners attributing patient office visits to "influenza like illness" (ILI)3

Age 0-4 306 Age 5-24 210 Age 25-64 109 65 +25



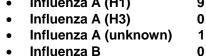
Influenza & Pneumonia Mortality Surveillance

- Data from CDC 122 Cities **Morbidity and Mortality** Reporting System
- All age groups represented
- No pediatric influenza/ pneumonia deaths have been reported this season.

Laboratory Surveillance

- Respiratory illness in military recruits at NRTC Great Lakes was reported at expected levels this week
- Ten positive specimens have been reported by the state laboratory

Influenza A (H1) 9 Influenza A (H3) Influenza A (unknown)



National Influenza Surveillance

Two states reported widespread activity, 14 reported regional activity, 12 reported local activity, and 22 reported sporadic activity

FLUVIEW	COC
A Weekly Influenza Surveillance Report Prepared by the Influenza Weekly Influenza Activity Estimates Reported by State and Territorial Epi Week Ending January 24, 2009- Week 3	Division idemiologists*
	District of Columbia
Egolo 30	□ No Report □ No Activity □ Sporadic □ Local □ Regional □ Widespread
*This map indicates geographic spread and does not measure the severity of influen:	za activity.

Other References/Resources:

- Centers for Disease Control and Prevention Influenza Website: http://www.cdc.gov/flu/weekly/fluactivity.htm
- Immunization Action Coalition Website: http://immunize.org/
- IDPH Website http://www.idph.state.il.us/flu/surveillance.htm

¹Data in this report is provisional and will be updated weekly.

2No activity: No laboratory confirmed cases of influenza and no reported increase in cases of influenza like illness (ILI).

Sporadic: Small numbers of laboratory confirmed influenza cases or a single laboratory confirmed influenza in a single region of the state.

Local: Outbreaks of influenza or increases in ILI and recent laboratory confirmed influenza in a single region of the state.

Regional: Outbreaks of influenza or increases in ILI and recent laboratory confirmed influenza in at least two but less than half the regions of the state. Widespread: Outbreaks of influenza or increases in ILI cases and recent laboratory confirmed influenza in at least half the regions in the state.

^a"Influenza like Illness" is defined as fever ≥ 100°F and cough and/or sore throat.

^{*}Threshold=3.66%

^{**}ILI data excluding the City of Chicago