#### ILLINOIS DEPARTMENT OF PUBLIC HEALTH



# Illinois Influenza Surveillance Report

Week 14: Week Ending Saturday, April 7, 2012

Division of Infectious Diseases Immunizations Section 4/13/2012

# **Contents**

Summary	3
CDC Flu View	4
ILI Net Provider Surveillance	5
ILI Visits by Age Group	6
Great Lakes Naval Recruit Influenza Surveillance	7
Influenza Intensive Care Unit Admissions and Deaths	7
Influenza Related ICU Admissions by Age Group	8
Laboratory Surveillance	9
Viral Resistance	10
Influenza Outbreaks Reported in Long-Term Facilities (LTC) and Nursing Homes (NH)	10
IDPH, Immunization Section Regional Map	11
Weekly Viral Subtype	12
Resources	13

#### **Summary**

- During CDC week 14, the proportion of outpatient visits for influenza-like illness (ILI)<sup>1</sup> was 1.4% compared with 1.7% for week 13.
- Based on CDC criteria, influenza activity is classified as sporadic (see CDC FLU View Section) for week 14. This represents a decrease in activity from week 13.
- Febrile Respiriratory Illness (FRI) surveillance<sup>2</sup> at Naval Recruit Training Command, Great Lakes was at or below expected value for week ending April 7, 2012.
- During week 14, one (50%) of the two specimens tested by Illinois Department of Public Health Laboratory was positive for influenza. The specimen that tested positive was characterized as Influenza A (2009 H1N1).
- There were five influenza-associated Intensive Care Unit (ICU) admission<sup>3</sup> reported for week 14.
- No influenza-associated pediatric deaths were reported for week 14.
- During week 14, one influenza outbreak was reported in a long-term care facility in the Rockford (1) region (see IDPH, Immunization Section Regional Map).

<sup>&</sup>lt;sup>1</sup> ILI "Influenza like Illness" is defined as fever ≥ 100°F and cough and/or sore throat.

<sup>&</sup>lt;sup>2</sup> FRI surveillance is ongoing at 8 U.S. military basic training centers, representing all service branches. FRI Rate Status is classified into one of 3 categories:

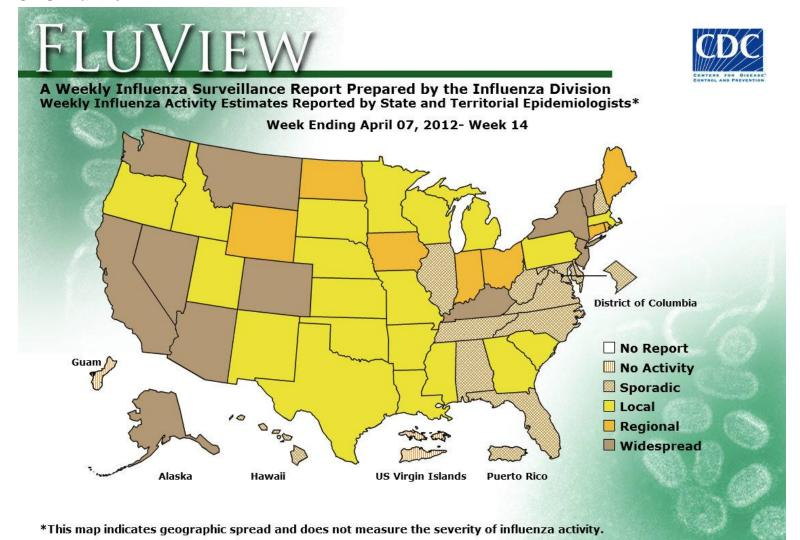
<sup>1.</sup> At or below expected value (expected value shown as dashed line)

Moderately elevated

<sup>3.</sup> Substantially elevated

<sup>&</sup>lt;sup>3</sup> For the purpose of diagnosis, influenza can be diagnosed by using the following test: reverse transcription polymerase chain reaction RT-PCR], viral culture, Immunofluorescence [Direct Fluorescent Antibody (DFA) or Indirect Fluorescent Antibody (IFA) Staining], Enzyme Immuno Assay (EIA) or any rapid diagnostic test. Sensitivities of rapid diagnostic tests are approximately 50-70% when compared with viral culture or reverse transcription polymerase chain reaction (RT-PCR), and specificities of rapid diagnostic tests for influenza are approximately 90-95%. False-positive (and true-negative) results are more likely to occur when disease prevalence in the community is low, which is generally at the beginning and end of the influenza seasons. False-negative (and true-positive) results are more likely to occur when disease prevalence is high in the community, which is typically at the height of the influenza season.

#### **CDC Flu View**



**No activity:** No laboratory confirmed cases of influenza and no reported increase in cases of influenza like illness (ILI).

**Sporadic:** Small numbers of laboratory confirmed influenza cases or a single laboratory confirmed influenza in a single region of the state.

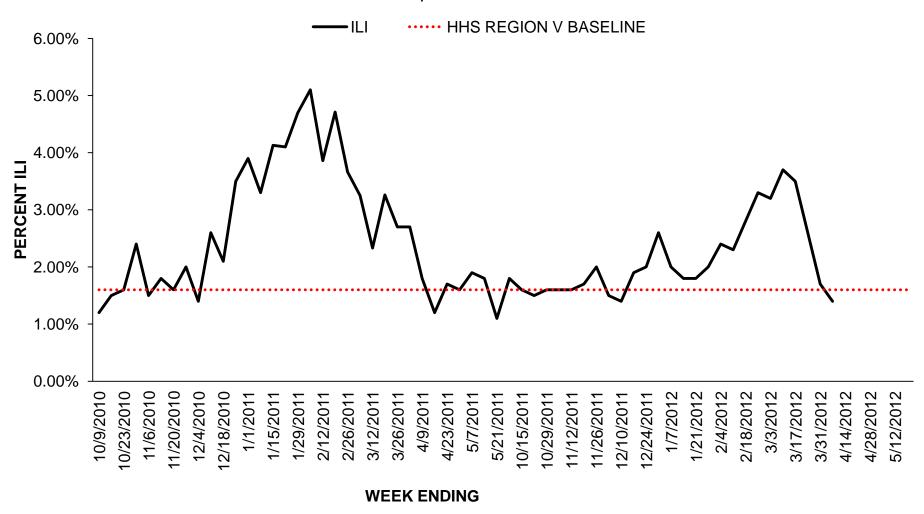
**Local:** Outbreaks of influenza or increases in ILI and recent laboratory confirmed influenza in a single region of the state.

**Regional:** Outbreaks of influenza or increases in ILI and recent laboratory confirmed influenza in at least two but less than half the regions of the state.

**Widespread:** Outbreaks of influenza or increases in ILI cases and recent laboratory confirmed influenza in at least half the regions in the state.

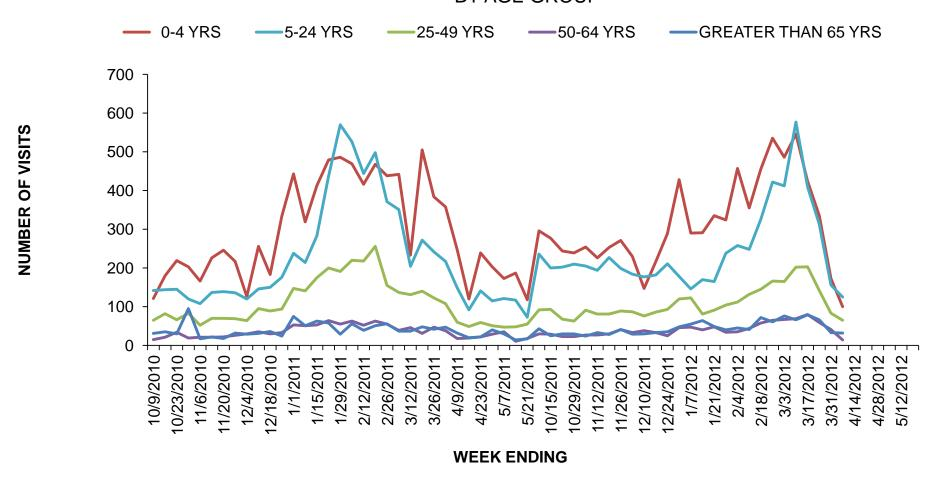
#### **ILI Net Provider Surveillance**

# Influenza Like Illness Outpatient Surveillance 2010-2012



### **ILI Visits by Age Group**

# 2010 -12 INFLUENZA SEASON PROPORTION OF ILI OFFICE VISITS BY AGE GROUP



#### **Great Lakes Naval Recruit Influenza Surveillance**

Febrile Respiriratory Illness (FRI) surveillance<sup>4</sup> at Naval Recruit Training Command, Great Lakes was **at or below expected value** for week ending April 7, 2012. For more information visit <a href="http://www.med.navy.mil/sites/nhrc/geis/Pages/default.aspx">http://www.med.navy.mil/sites/nhrc/geis/Pages/default.aspx</a>

#### **Influenza Intensive Care Unit Admissions and Deaths**

There were five influenza related ICU admissions and no deaths reported for week ending April 7, 2012.

Year	Week No	Admissions No	Deaths
2012	1	1	0
2012	2	0	0
2012	3	1	0
2012	4	1	0
2012	5	0	0
2012	6	1	0
2012	7	3	0
2012	8	4	0
2012	9	2	0
2012	10	14	0
2012	11	9	0
2012	12	4	0
2012	13	8	0
2012	14	5	0

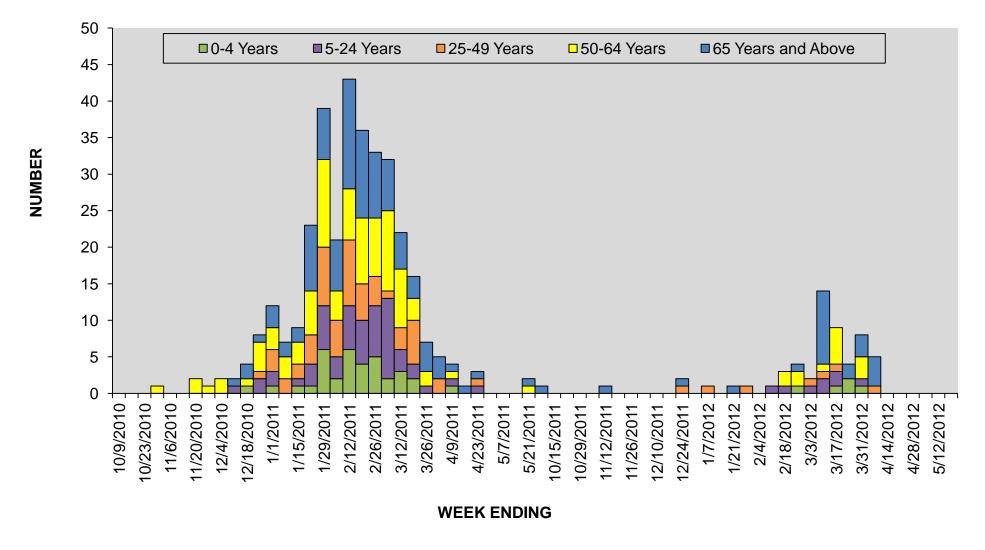
<sup>&</sup>lt;sup>4</sup> FRI surveillance is ongoing at 8 U.S. military basic training centers, representing all service branches. FRI Rate Status is classified into one of 3 categories:

<sup>4.</sup> At or below expected value (expected value shown as dashed line)

Moderately elevated

Substantially elevated

#### Influenza Related ICU Admissions by Age Group



#### **Laboratory Surveillance**

During week 14, two specimens were tested by Illinois WHO/NREVSS<sup>[1]</sup> collaborating laboratories in Illinois. This represents a decrease in testing compared with week 13. One (50%) of the two specimens tested by Illinois Department of Public Health Laboratory was positive for influenza. The specimen that tested positive was characterized as Influenza A (2009 H1N1).

Year	Week	Α	2009(A)H1N1	A	A(Unable to	A(Sub typing not	В	Total #	%
		(H1)		(H3)	subtype)	performed)		Tested	Positive
2012	1	0	0	3	0	0	1	4	100%
2012	2	0	0	3	0	1	0	7	57%
2012	3	0	1	3	0	1	1	10	60%
2012	4	0	0	2	0	0	0	4	50%
2012	5	0	0	0	0	0	0	4	0
2012	6	0	3	1	0	0	1	9	56%
2012	7	0	0	3	0	0	0	4	75%
2012	8	0	6	13	0	0	4	30	77%
2012	9	0	12	12	0	0	1	30	83%
2012	10	0	4	8	0	0	0	30	40%
2012	11	0	11	24	0	0	0	46	76%
2012	12	0	2	3	0	0	0	9	56%
2012	13	0	0	4	0	0	0	11	36%
2012	14	0	1	0	0	0	0	2	50%

<sup>[1]</sup> WHO/NREVSS Collaborating Laboratories WHO/NREVSS Collaborating Laboratories: For viral surveillance - About 80 U.S. World Health Organization (WHO) Collaborating Laboratories and 70 National Respiratory and Enteric Virus Surveillance System (NREVSS), located throughout the United States report daily or weekly the results of their testing.

#### **Viral Resistance**

# Neuraminidase Inhibitor Resistance Testing Results on Samples Collected Since October 1, 2011

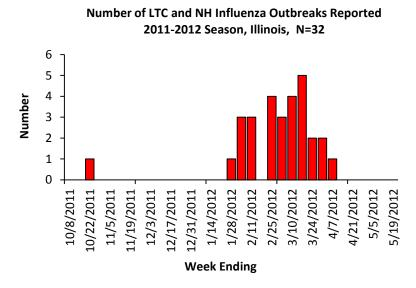
	Oselt	amivir	Zanamivir		
	Virus Samples tested (n)	Resistant Viruses, Number (%)	Virus Samples tested (n)	Resistant Viruses, Number (%)	
Influenza A (H3N2)	736	0 (0.0)	736	0 (0.0)	
Influenza B	173	0 (0.0)	173	0 (0.0)	
Influenza A (2009 H1N1)	480	7 (1.4)	293	0 (0.0)	

Rare sporadic cases of oseltamivir resistant 2009 H1N1 and A (H3N2) have been detected worldwide. Antiviral treatment with oseltamivir or zanamivir is recommended as early as possible for patients with confirmed or suspected influenza who have severe, complicated, or progressive illness; who require hospitalization; or who are at greater risk for influenza-related complications. Additional information on recommendations for treatment and chemoprophylaxis of influenza virus infection with antiviral agents is available at <a href="http://www.cdc.gov/flu/antivirals/index.htm">http://www.cdc.gov/flu/antivirals/index.htm</a>.

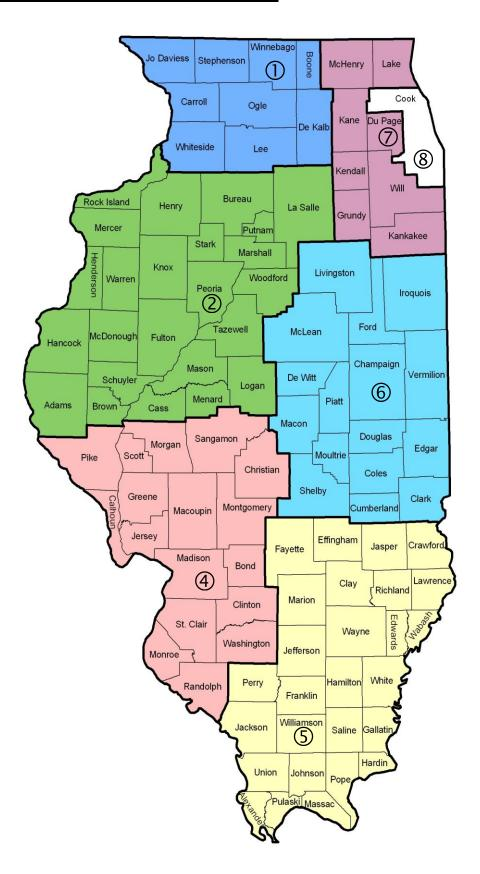
#### Influenza Outbreaks Reported in Long-Term Facilities (LTC) and Nursing Homes (NH)

One influenza outbreak was reported in a long-term care facility in the Rockford (1) region (see IDPH, Immunization Section Regional Map); bringing the total number of outbreaks reported during 2011-12 Influenza season to 32.

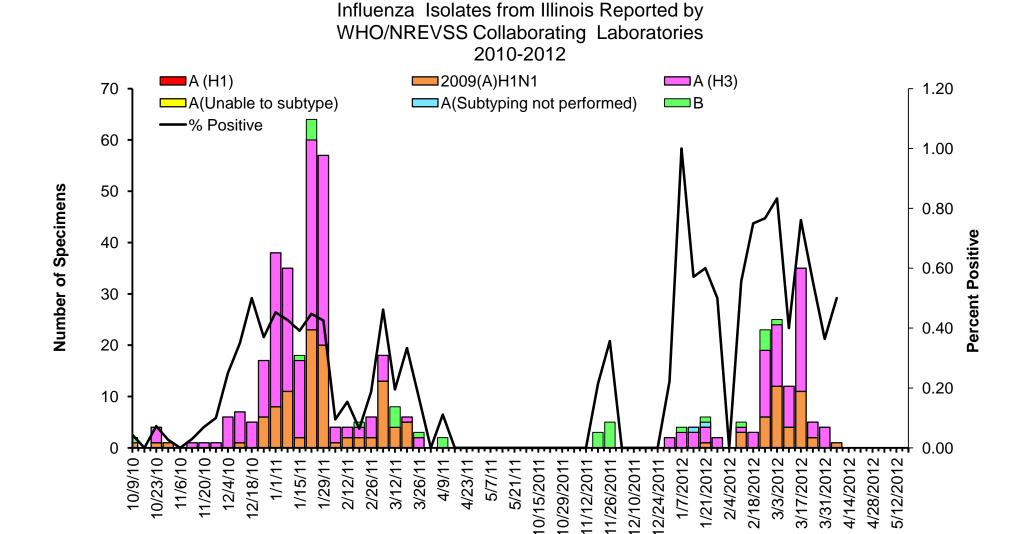
Region	Number of outbreaks No. (%)
Rockford (1)	6(19)
Peoria (2),	4(12)
Edwardsville (4),	6(19)
Marion (5),	3(9)
Champaign (6),	0(0)
West Chicago (7)	6(19)
Chicago/Cook (8)	7(22)
Total	32(100)



# **IDPH, Immunization Section Regional Map**



# **Weekly Viral Subtype**



**Week Ending** 

#### Resources

- Centers for Disease Control and Prevention Influenza Website: http://www.cdc.gov/flu/
- Immunization Action Coalition Website: <a href="http://immunize.org/">http://immunize.org/</a>
- IDPH Website: http://www.idph.state.il.us/flu/surveillance.htm
- ACL Clinical Laboratory Respiratory Panel: http://www.acllaboratories.com/
- St Louis Children's Hospital Clinical Laboratory Respiratory Panel: http://www.stlouischildrens.org/content/ClinicalLaboratories.htm