ILLINOIS DEPARTMENT OF PUBLIC HEALTH



Illinois Influenza Surveillance Report

Week 4: Week Ending Saturday, January 26, 2013

Division of Infectious Diseases Immunization Section 1/31/2013

Week 4: January 20-26, 2013

Contents

Summary	3
CDC Flu View	4
ILI Net Provider Surveillance	5
ILI Visits by Age Group	6
Great Lakes Naval Recruit Influenza Surveillance	7
Influenza Intensive Care Unit (ICU) Admissions and Deaths	7
Influenza Related ICU Admissions by Age Group	8
Laboratory Surveillance	9
Viral Resistance	9
Institutional Influenza Outbreaks Reported	10
IDPH, Immunization Section Regional Map	11
Weekly Viral Subtype	12
Resources	13

Summary

- During the Centers for Disease Control and Prevention (CDC) surveillance week four, the proportion of outpatient visits for influenza-like illness (ILI)¹ reported by ILI Net sentinel providers in Illinois was 4.3% compared with 4.4% for week two.
- The influenza (flu) activity level (geographic spread of influenza) for Illinois was "WIDESPREAD" based on CDC criteria for week ending January 26, 2013.
- Febrile Respiratory Illness (FRI) surveillance² at Naval Recruit Training Command, Great Lakes was at or below expected value.
- For the week ending January 26, 2013, eight specimens were tested for Influenza by Illinois
 Department of Public Health Laboratory, 6 (75%) were positive for influenza. All Isolates were
 Influenza (A) H3N2 (100%).
- Twenty influenza-associated Intensive Care Unit (ICU) admissions³ and four deaths were reported for week ending January 26, 2013.
- One influenza-associated pediatric death was reported for the week ending January 26, 2013.
- For the week ending January 26, 2013, 11 institutional influenza outbreaks were reported.

¹ ILI "Influenza like Illness" is defined as fever ≥ 100°F and cough and/or sore throat.

² FRI surveillance is ongoing at 8 U.S. military basic training centers, representing all service branches. FRI Rate Status is classified into one of 3 categories:

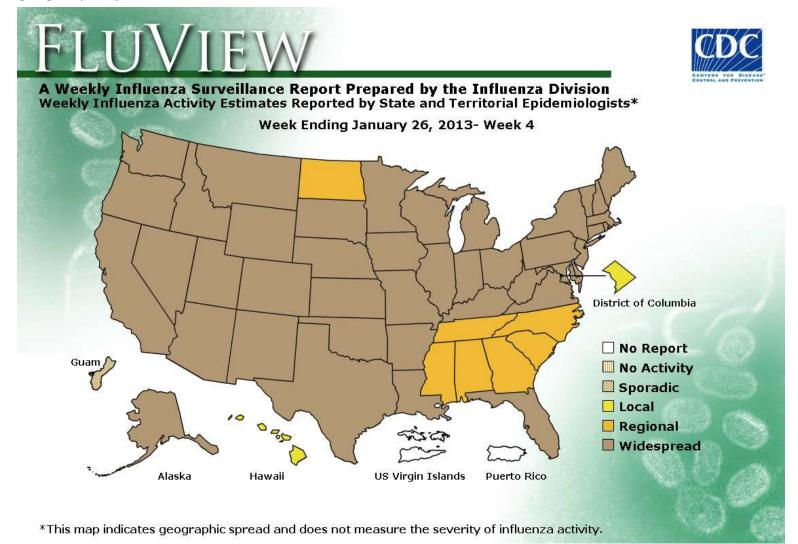
At or below expected value (expected value shown as dashed line)

Moderately elevated

Substantially elevated

³ For the purpose of diagnosis, influenza can be diagnosed by using the following test: reverse transcription polymerase chain reaction RT-PCR], viral culture, Immunofluorescence [Direct Fluorescent Antibody (DFA) or Indirect Fluorescent Antibody (IFA) Staining], Enzyme Immuno Assay (EIA) or any rapid diagnostic test. Sensitivities of rapid diagnostic tests are approximately 50-70% when compared with viral culture or reverse transcription polymerase chain reaction (RT-PCR), and specificities of rapid diagnostic tests for influenza are approximately 90-95%. False-positive (and true-negative) results are more likely to occur when disease prevalence in the community is low, which is generally at the beginning and end of the influenza seasons. False-negative (and true-positive) results are more likely to occur when disease prevalence is high in the community, which is typically at the height of the influenza season.

CDC Flu View



No activity: No laboratory confirmed cases of influenza and no reported increase in cases of influenza like illness (ILI).

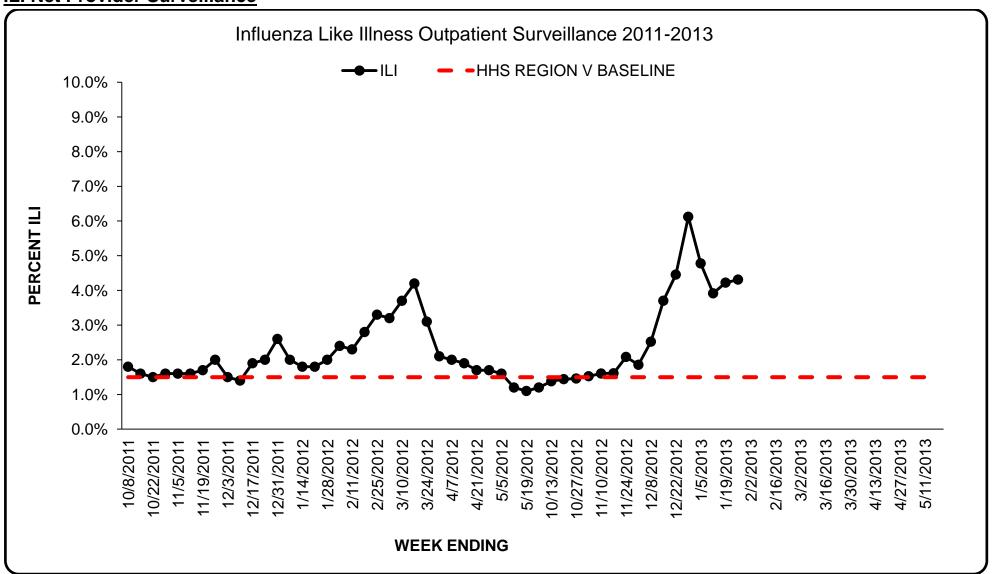
Sporadic: Small numbers of laboratory confirmed influenza cases or a single laboratory confirmed influenza in a single region of the state.

Local: Outbreaks of influenza or increases in ILI and recent laboratory confirmed influenza in a single region of the state.

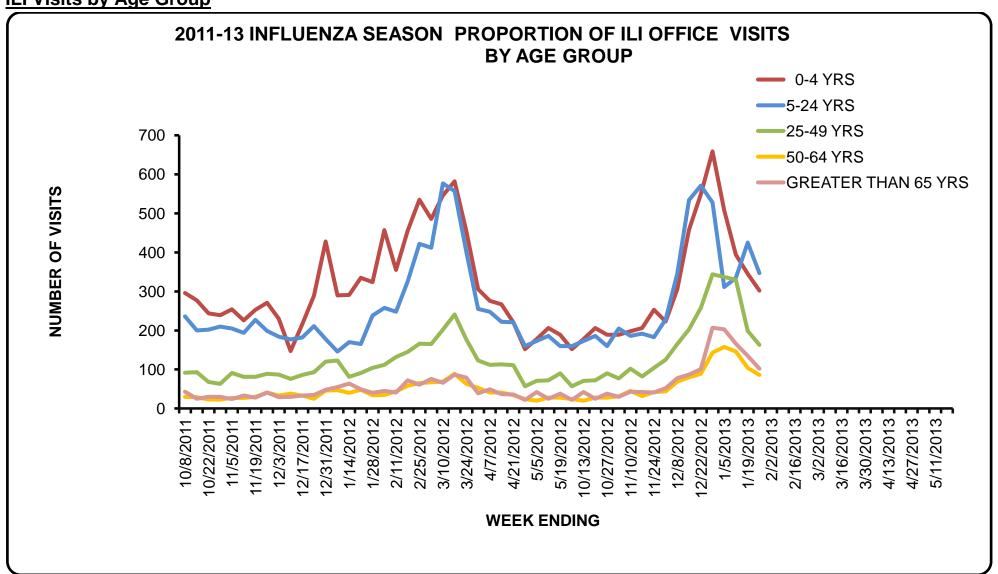
Regional: Outbreaks of influenza or increases in ILI and recent laboratory confirmed influenza in at least two but less than half the regions of the state.

Widespread: Outbreaks of influenza or increases in ILI cases and recent laboratory confirmed influenza in at least half the regions in the state.

ILI Net Provider Surveillance



ILI Visits by Age Group



Great Lakes Naval Recruit Influenza Surveillance

Febrile Respiratory Illness (FRI) surveillance⁴ at Naval Recruit Training Command, Great Lakes was **at or below expected value** for week ending January 26, 2013. For more information visit http://www.med.navy.mil/sites/nhrc/geis/Pages/default.aspx

Influenza Intensive Care Unit (ICU) Admissions and Deaths

For the week ending January 26 2013, 20 influenza related ICU admissions and four deaths were reported. Total provisional ICU Admissions and deaths for the 2012-13 Influenza season up to week ending January 26, 2013 is 582 and 76 respectively.

Year	Week No	Admissions	Deaths
2012	52	116	15
2013	1	129	20
2013	2	89	15
2013	3	50	5
2013	4	20	4
Total (Provisional) for 2012-13 Season up to week ending January 26, 2013	-	582	76

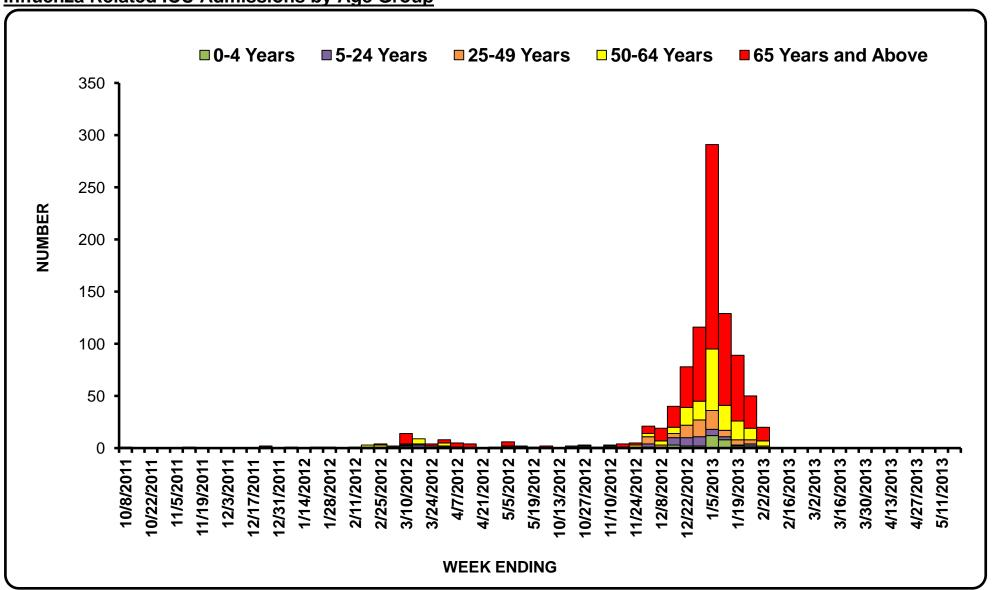
⁴ FRI surveillance is ongoing at 8 U.S. military basic training centers, representing all service branches. FRI Rate Status is classified into one of 3 categories:

^{4.} At or below expected value (expected value shown as dashed line)

Moderately elevated

^{6.} Substantially elevated

Influenza Related ICU Admissions by Age Group



Laboratory Surveillance

During week four, eight specimens tested for Influenza by Illinois Department of Public Health Laboratory, six (75%) were positive. All isolates were Influenza (A) H3N2 (100%). For more information about viruses circulating in Illinois visit

- ACL Clinical Laboratory Respiratory Panel: http://www.acllaboratories.com/
- St Louis Children's Hospital Clinical Laboratory Respiratory Panel: http://www.stlouischildrens.org/health-care-professionals/clinical-laboratories

Year	Week	A (H1)	2009(A)H1N1	A (H3)	A(Unable to subtype)	A(Sub typing not performed)	В	Total # Tested	% Positive
0010					-		4		4000/
2012	52	0	0	2	0	0	1	3	100%
2013	1	0	0	4	0	0	0	5	80%
2013	2	0	1	11	0	0	0	14	86%
2013	3	0	0	7	0	0	0	10	70%
2013	4	0	0	6	0	0	0	8	75%

Viral Resistance

The majority of currently circulating influenza viruses are susceptible to the neuraminidase inhibitor antiviral medications oseltamivir and zanamivir; however, rare sporadic cases of oseltamivir resistant 2009 influenza A (H1N1) and A (H3N2) viruses have been detected worldwide.

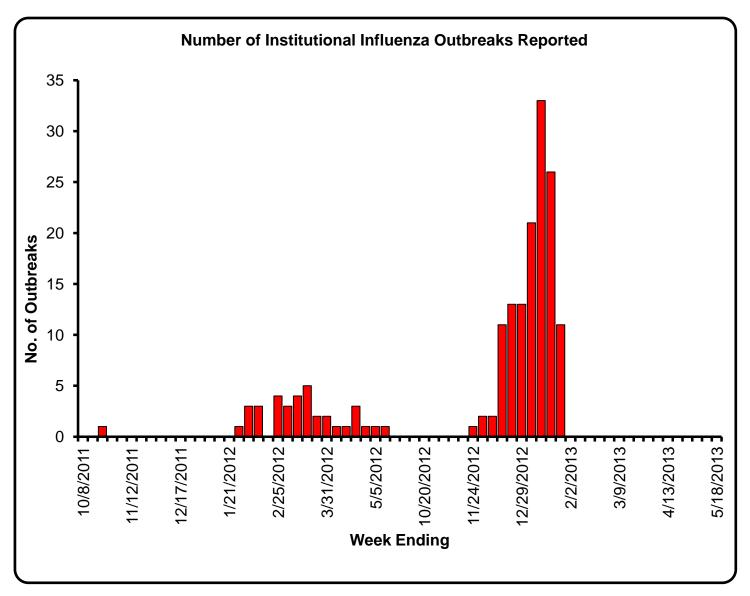
Neuraminidase Inhibitor Resistance Testing Results on Samples Collected in the U.S. Since October 1

2012	resistance resting res	ans on campies e		Office October 1,	
	Oselta	amivir	Zanamivir		
	Virus Samples tested (n)	Resistant Viruses, Number (%)	Virus Samples tested (n)	Resistant Viruses, Number (%)	
Influenza A (H3N2)	901	0 (0.0)	901	0 (0.0)	
Influenza B	322	0 (0.0)	322	0 (0.0)	
2009 H1N1	135	1 (0.7)	70	0 (0.0)	

High levels of resistance to the adamantanes (amantadine and rimantadine) persist among 2009 H1N1 and A (H3N2) viruses (the adamantanes do not have activity against influenza B viruses). Antiviral treatment as early as possible with oseltamivir or zanamivir is recommended for patients with confirmed or suspected influenza who have severe, complicated, or progressive illness; who require hospitalization; or who are at greater risk for influenza-related complications. Additional information treatment and chemoprophylaxis of influenza virus infection with antiviral agents is available at http://www.cdc.gov/flu/antivirals/index.htm.

Institutional Influenza Outbreaks Reported

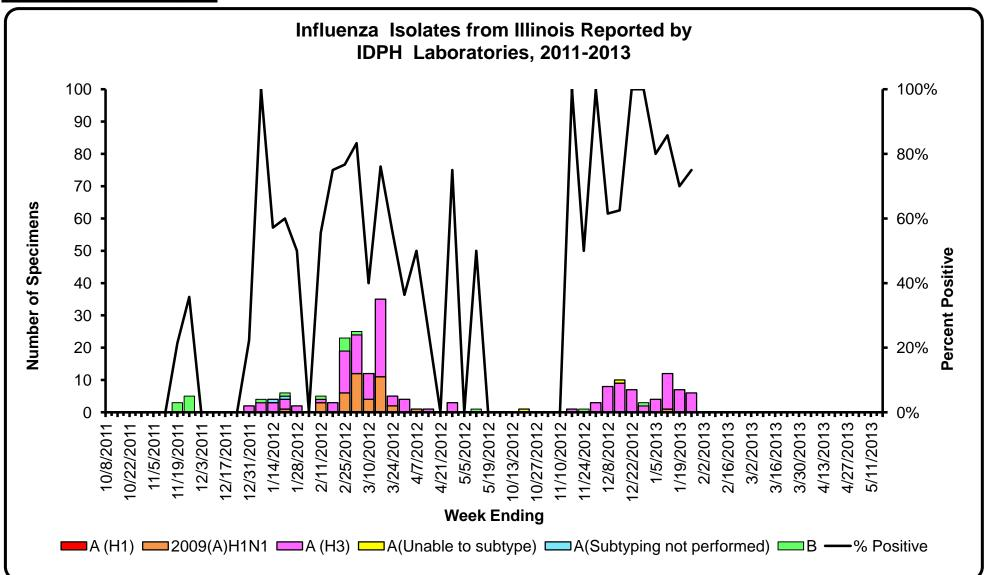
Eleven institutional influenza outbreaks within Illinois for week ending January 26, 2013. The facilities were located in regions 1, 2, 4, 6, 7, and 8.



IDPH, Immunization Section Regional Map



Weekly Viral Subtype



Resources

- Centers for Disease Control and Prevention Influenza Website: http://www.cdc.gov/flu/
- Immunization Action Coalition Website: http://immunize.org/
- IDPH Website: http://www.idph.state.il.us/flu/surveillance.htm