Week 44: October 28-November 3, 2012

ILLINOIS DEPARTMENT OF PUBLIC HEALTH



# Illinois Influenza Surveillance Report

# Week 44: Week Ending Saturday, November 03, 2012

Division of Infectious Diseases Immunization Section 11/9/2012

Please note that all data are preliminary and may change as more reports are received.

# Contents

Summary
CDC Flu View4
ILI Net Provider Surveillance
ILI Visits by Age Group6
Great Lakes Naval Recruit Influenza Surveillance7
Influenza Intensive Care Unit Admissions and Deaths7
Influenza Related ICU Admissions by Age Group8
Laboratory Surveillance
Viral Resistance
Influenza Outbreaks Reported in Long-Term Facilities (LTC) and Nursing Homes (NH)
IDPH, Immunization Section Regional Map11
Weekly Viral Subtype
Resources

#### Summary

- During CDC surveillance week 44, the proportion of outpatient visits for influenza-like illness (ILI)<sup>1</sup> remains unchanged (1.4 % for week 44 compared with 1.4 % for week 43). The proportion of ILI was below HHS region VI baseline of 1.5%.
- Based on CDC criteria, influenza activity is classified as no activity (see CDC FLU View Section) for week 44.
- Febrile Respiratory Illness (FRI) surveillance<sup>2</sup> at Naval Recruit Training Command, Great Lakes was at or below expected value.
- During week 44, no specimen was tested for influenza by Illinois Department of Public Health Laboratory.
- One influenza-associated Intensive Care Unit (ICU) admissions<sup>3</sup> was reported for week 44.
- No influenza-associated pediatric deaths were reported for week 44.
- During week 44, no influenza outbreaks were reported in a long-term care facility.

<sup>&</sup>lt;sup>1</sup> ILI "Influenza like Illness" is defined as fever  $\ge 100^{\circ}$ F and cough and/or sore throat.

<sup>&</sup>lt;sup>2</sup> FRI surveillance is ongoing at 8 U.S. military basic training centers, representing all service branches. FRI Rate Status is classified into one of 3 categories:

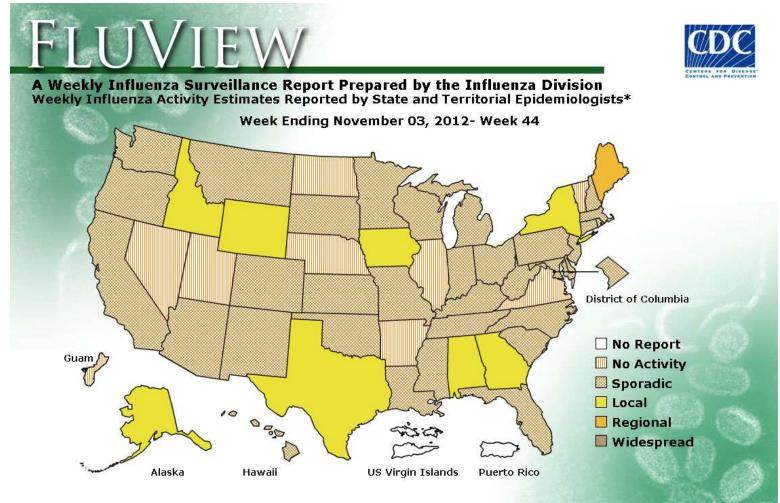
<sup>1.</sup> At or below expected value (expected value shown as dashed line)

<sup>2.</sup> Moderately elevated

<sup>3.</sup> Substantially elevated

<sup>&</sup>lt;sup>3</sup> For the purpose of diagnosis, influenza can be diagnosed by using the following test: reverse transcription polymerase chain reaction RT-PCR], viral culture, Immunofluorescence [Direct Fluorescent Antibody (DFA) or Indirect Fluorescent Antibody (IFA) Staining], Enzyme Immuno Assay (EIA) or any rapid diagnostic test. Sensitivities of rapid diagnostic tests are approximately 50-70% when compared with viral culture or reverse transcription polymerase chain reaction (RT-PCR), and specificities of rapid diagnostic tests for influenza are approximately 90-95%. False-positive (and true-negative) results are more likely to occur when disease prevalence in the community is low, which is generally at the beginning and end of the influenza seasons. False-negative (and true-positive) results are more likely to occur when disease prevalence is high in the community, which is typically at the height of the influenza season.

# **CDC Flu View**



\*This map indicates geographic spread and does not measure the severity of influenza activity.

**No activity:** No laboratory confirmed cases of influenza and no reported increase in cases of influenza like illness (ILI).

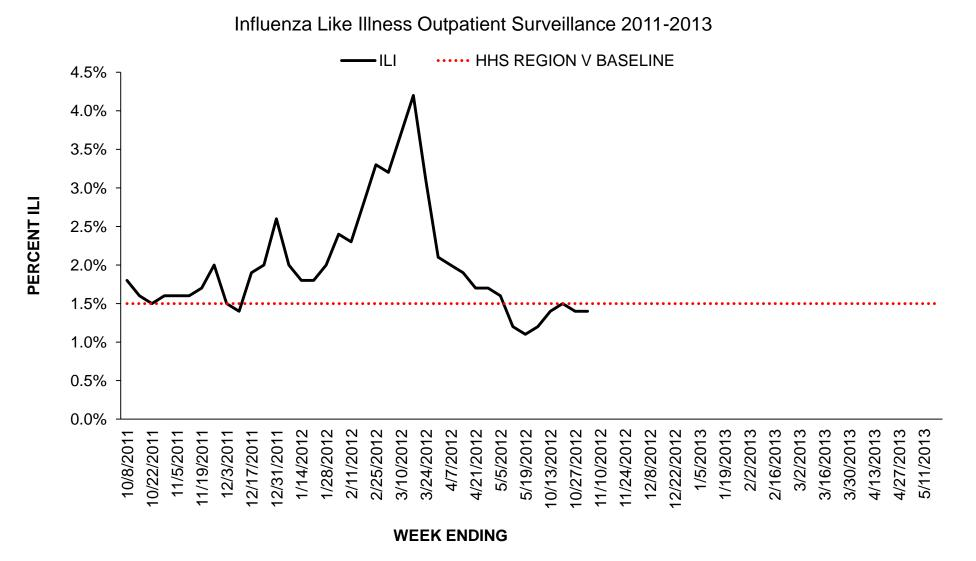
**Sporadic:** Small numbers of laboratory confirmed influenza cases or a single laboratory confirmed influenza in a single region of the state.

**Local:** Outbreaks of influenza or increases in ILI and recent laboratory confirmed influenza in a single region of the state.

**Regional:** Outbreaks of influenza or increases in ILI and recent laboratory confirmed influenza in at least two but less than half the regions of the state.

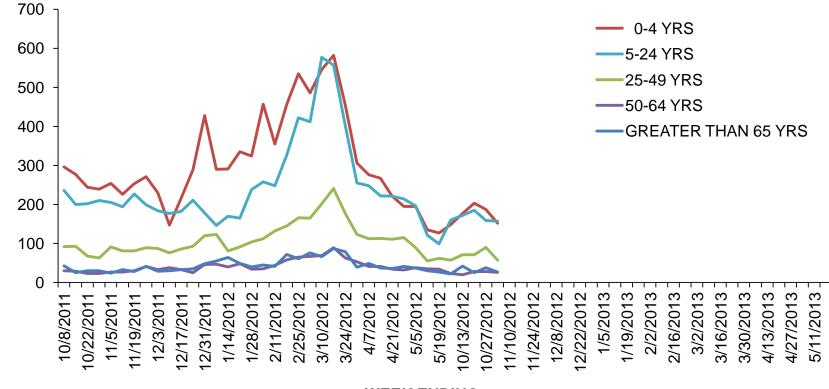
**Widespread:** Outbreaks of influenza or increases in ILI cases and recent laboratory confirmed influenza in at least half the regions in the state.

#### **ILI Net Provider Surveillance**



ILI Visits by Age Group

#### 2011-13 INFLUENZA SEASON PROPORTION OF ILI OFFICE VISITS BY AGE GROUP



WEEK ENDING

NUMBER OF VISITS

6

### Great Lakes Naval Recruit Influenza Surveillance

Febrile Respiratory Illness (FRI) surveillance<sup>4</sup> at Naval Recruit Training Command, Great Lakes was **at or below expected value** for week ending November 3, 2012. For more information visit <a href="http://www.med.navy.mil/sites/nhrc/geis/Pages/default.aspx">http://www.med.navy.mil/sites/nhrc/geis/Pages/default.aspx</a>

#### Influenza Intensive Care Unit Admissions and Deaths

There were one influenza related ICU admissions and no deaths reported for week ending November 3, 2012.

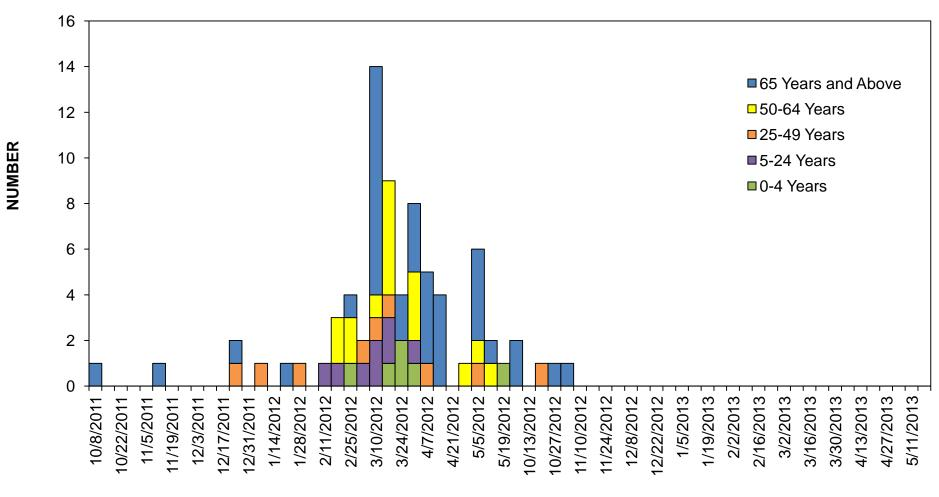
Year	Week No	Admissions No	Deaths
2012	40	2	0
2012	41	0	0
2012	42	1	0
2012	43	1	0
2012	44	1	0

 <sup>&</sup>lt;sup>4</sup> FRI surveillance is ongoing at 8 U.S. military basic training centers, representing all service branches. FRI Rate Status is classified into one of 3 categories:
4. At or below expected value (expected value shown as dashed line)

<sup>5.</sup> Moderately elevated

<sup>6.</sup> Substantially elevated

#### Influenza Related ICU Admissions by Age Group



**WEEK ENDING** 

# Laboratory Surveillance

During week 44, no specimen was tested for Influenza by Illinois Department of Public Health Laboratory.

Year	Week	A (H1)	2009(A)H1N1	A (H3)	A(Unable to subtype)	A(Sub typing not performed)	В	Total # Tested	% Positive
2012	40	0	0	0	0	0	0	2	0%
2012	41	0	0	0	1	0	0	1	0%
2012	42	0	0	0	0	0	0	0	0%
2012	43	0	0	0	0	0	0	0	0%
2012	44	0	0	0	0	0	0	0	0%

#### Viral Resistance

The majority of currently circulating influenza viruses are susceptible to the neuraminidase inhibitor antiviral medications oseltamivir and zanamivir; however, rare sporadic cases of oseltamivir resistant 2009 influenza A (H1N1) and A (H3N2) viruses have been detected worldwide.

Neuraminidase Inhibitor Resistance Testing Results on Samples Collected Since October 1, 2012							
	Oselta	amivir	Zanamivir				
	Virus Samples tested (n)	Resistant Viruses, Number (%)	Virus Samples tested (n)	Resistant Viruses, Number (%)			
Influenza A (H3N2)	29	0 (0.0)	29	0 (0.0)			
Influenza B	37	0 (0.0)	37	0 (0.0)			
2009 H1N1	1	0 (0.0)	1	0 (0.0)			

High levels of resistance to the adamantanes (amantadine and rimantadine) persist among 2009 H1N1 and A (H3N2) viruses (the adamantanes do not have activity against influenza B viruses). Antiviral treatment as early as possible with oseltamivir or zanamivir is recommended for patients with confirmed or suspected influenza who have severe, complicated, or progressive illness; who require hospitalization; or who are at greater risk for influenza-related complications. Additional information treatment and chemoprophylaxis of influenza virus infection with antiviral agents is available at <a href="http://www.cdc.gov/flu/antivirals/index.htm">http://www.cdc.gov/flu/antivirals/index.htm</a>.

#### Influenza Outbreaks Reported in Long-Term Facilities (LTC) and Nursing Homes (NH)

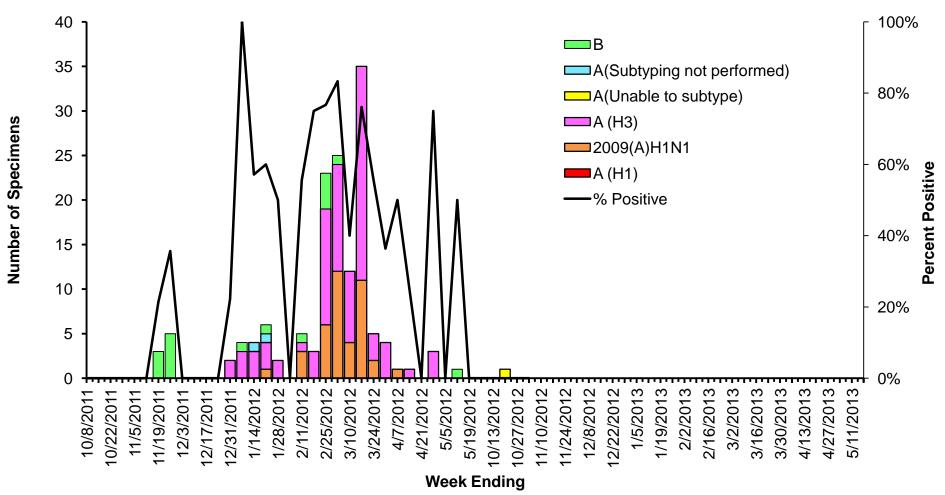
No influenza outbreaks were reported in long-term care facilities within Illinois for week ending November 3, 2012.





# Weekly Viral Subtype

Influenza Isolates from Illinois Reported by WHO/NREVSS Collaborating Laboratories 2011-2013



#### **Resources**

- Centers for Disease Control and Prevention Influenza Website: <u>http://www.cdc.gov/flu/</u>
- Immunization Action Coalition Website: <u>http://immunize.org/</u>
- IDPH Website: http://www.idph.state.il.us/flu/surveillance.htm
- ACL Clinical Laboratory Respiratory Panel: <u>http://www.acllaboratories.com/</u>
- St Louis Children's Hospital Clinical Laboratory Respiratory Panel: http://www.stlouischildrens.org/health-care-professionals/clinical-laboratories