ILLINOIS DEPARTMENT OF PUBLIC HEALTH



Illinois Influenza Surveillance Report

Week 15: Week Ending Saturday, April 13, 2013

Division of Infectious Diseases Immunization Section 4/19/2013

Contents

Summary	3
CDC Flu View	4
ILI Net Provider Surveillance	5
ILI Visits by Age Group	6
Great Lakes Naval Recruit Influenza Surveillance	7
Influenza Intensive Care Unit Admissions and Deaths	7
Influenza Related ICU Admissions by Age Group	8
Laboratory Surveillance	9
Viral Resistance	9
Institutional Influenza Outbreaks Reported	10
IDPH, Immunization Section Regional Map	11
Weekly Viral Subtype	12
Resources	13

Summary

- During the Centers for Disease Control and Prevention (CDC) surveillance week 15, the proportion of outpatient visits for influenza-like illness (ILI)¹ reported by ILI Net sentinel providers in Illinois was 1.0% compared with 2.1% for week 14.
- The influenza (flu) activity level (geographic spread of influenza) for Illinois was "**LOCAL**" based on CDC criteria for week ending April 13, 2013.
- Febrile Respiratory Illness (FRI) surveillance² at Naval Recruit Training Command, Great Lakes was at or below expected value for week 15.
- For the week ending April 13, 2013, four specimens were tested for Influenza by the Illinois
 Department of Public Health Laboratory. Of the three specimens tested, one tested positive for
 Influenza B.
- No influenza-associated Intensive Care Unit (ICU) admission³ and death was reported during week
 15.
- No influenza-associated pediatric death was reported during week 15.
- During week 15, one institutional influenza outbreak was reported.

¹ ILI "Influenza like Illness" is defined as fever ≥ 100°F and cough and/or sore throat.

² FRI surveillance is ongoing at 8 U.S. military basic training centers, representing all service branches. FRI Rate Status is classified into one of 3 categories:

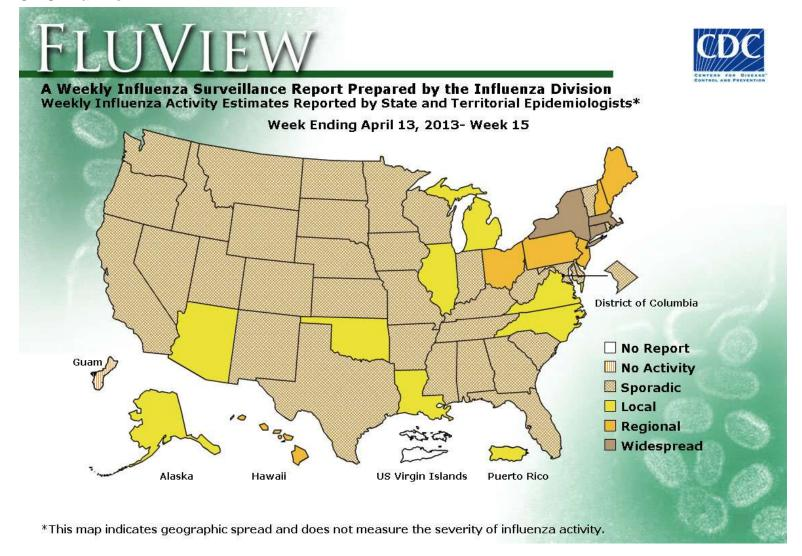
^{1.} At or below expected value (expected value shown as dashed line)

Moderately elevated

^{3.} Substantially elevated

³ For the purpose of diagnosis, influenza can be diagnosed by using the following test: reverse transcription polymerase chain reaction RT-PCR], viral culture, Immunofluorescence [Direct Fluorescent Antibody (DFA) or Indirect Fluorescent Antibody (IFA) Staining], Enzyme Immuno Assay (EIA) or any rapid diagnostic test. Sensitivities of rapid diagnostic tests are approximately 50-70% when compared with viral culture or reverse transcription polymerase chain reaction (RT-PCR), and specificities of rapid diagnostic tests for influenza are approximately 90-95%. False-positive (and true-negative) results are more likely to occur when disease prevalence in the community is low, which is generally at the beginning and end of the influenza seasons. False-negative (and true-positive) results are more likely to occur when disease prevalence is high in the community, which is typically at the height of the influenza season.

CDC Flu View



No activity: No laboratory confirmed cases of influenza and no reported increase in cases of influenza like illness (ILI).

Sporadic: Small numbers of laboratory confirmed influenza cases or a single laboratory confirmed influenza in a single region of the state.

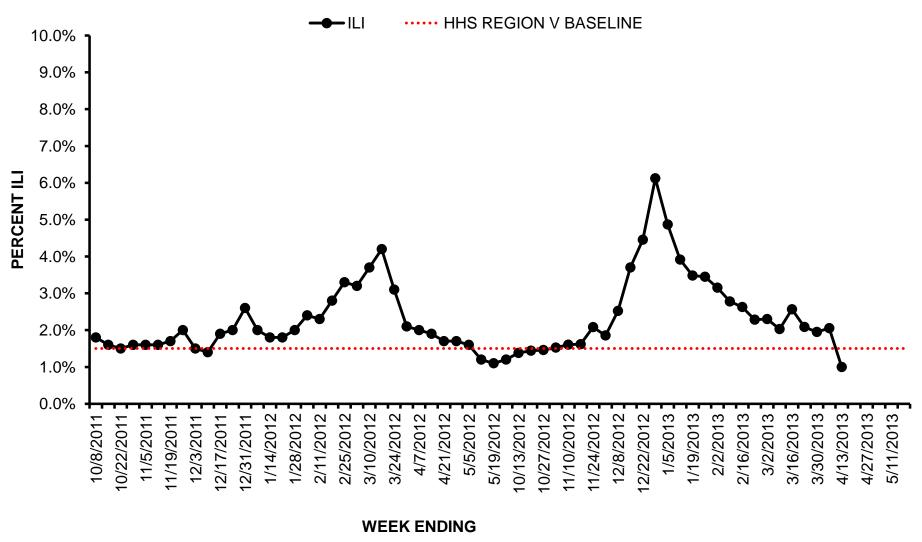
Local: Outbreaks of influenza or increases in ILI and recent laboratory confirmed influenza in a single region of the state.

Regional: Outbreaks of influenza or increases in ILI and recent laboratory confirmed influenza in at least two but less than half the regions of the state.

Widespread: Outbreaks of influenza or increases in ILI cases and recent laboratory confirmed influenza in at least half the regions in the state.

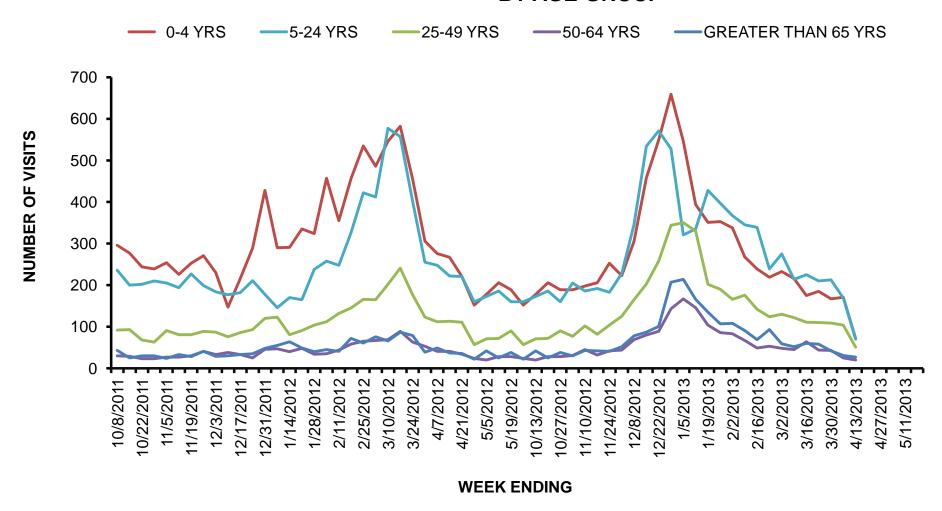
ILI Net Provider Surveillance

Influenza Like Illness Outpatient Surveillance 2011-2013



ILI Visits by Age Group

2011-13 INFLUENZA SEASON PROPORTION OF ILI OFFICE VISITS BY AGE GROUP



Great Lakes Naval Recruit Influenza Surveillance

Febrile Respiratory Illness (FRI) surveillance⁴ at Naval Recruit Training Command, Great Lakes was **at or below expected value** for week ending April 13, 2013. For more information visit http://www.med.navy.mil/sites/nhrc/geis/Pages/default.aspx

Influenza Intensive Care Unit Admissions and Deaths

Nine influenza related ICU admissions and no deaths were reported the week ending April 13, 2013.

Year	Week No	Admissions	Deaths
2013	9	12	1
2013	10	18	2
2013	11	7	0
2013	12	6	1
2013	13	7	0
2013	14	11	2
2013	15	0	0
Total (Provisional) for 2012-13 Season up to week ending April 13, 2013	-	775	118

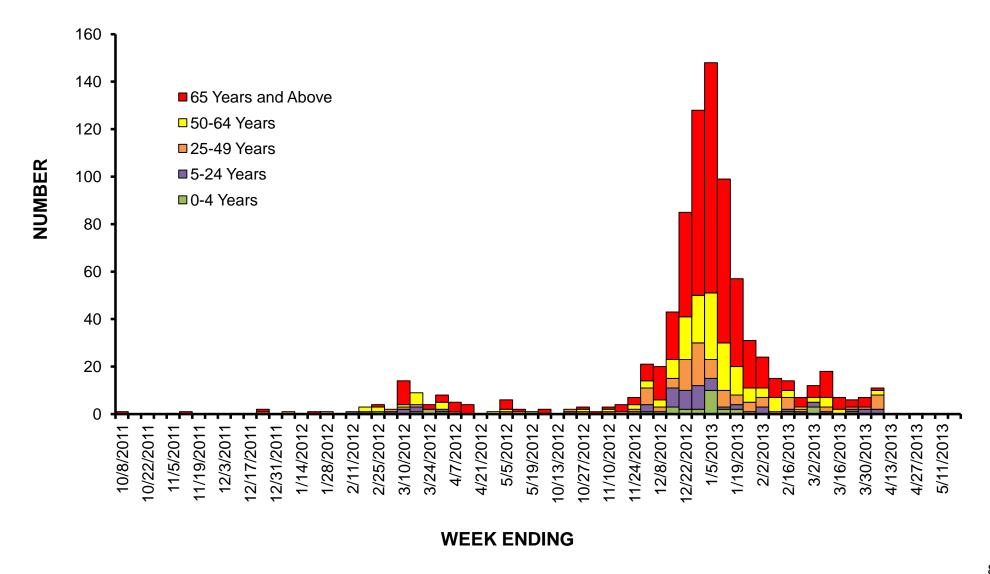
⁴ FRI surveillance is ongoing at 8 U.S. military basic training centers, representing all service branches. FRI Rate Status is classified into one of 3 categories:

^{4.} At or below expected value (expected value shown as dashed line)

Moderately elevated

^{6.} Substantially elevated

Influenza Related ICU Admissions by Age Group



Laboratory Surveillance

For the week ending April 13, 2013, four specimens were tested for Influenza by the Illinois Department of Public Health Laboratory .Of the four specimens tested, one tested positive for Influenza B.

For more information about viruses circulating in Illinois visit:

- ACL Clinical Laboratory Respiratory Panel: http://www.acllaboratories.com/
- St Louis Children's Hospital Clinical Laboratory Respiratory Panel: http://www.stlouischildrens.org/health-care-professionals/clinical-laboratories

Year	Week	A (H1)	2009(A)H1N1	A (H3)	A(Unable to subtype)	A(Sub typing not performed)	В	Total # Tested	% Positive
2013	11	0	1	3	0	0	0	3	100%
2013	12	0	0	1	0	0	0	1	100%
2013	13	0	0	0	0	0	0	0	0%
2013	14	0	0	0	0	0	1	3	33%
2013	15	0	0	0	0	0	1	4	25%

Viral Resistance

The majority of currently circulating influenza viruses are susceptible to the neuraminidase inhibitor antiviral medications oseltamivir and zanamivir; however, rare sporadic cases of oseltamivir resistant 2009 influenza A (H1N1) and A (H3N2) viruses have been detected worldwide.

2012	Oseltamivir	Zanamivir
2012	stance Testing Results on Samples C	ollected in the O.S. Since October 1,

	Oselta	amivir	Zanamivir		
	Virus Samples tested (n)	Resistant Viruses, Number (%)	Virus Samples tested (n)	Resistant Viruses, Number (%)	
Influenza A (H3N2)	1821	2 (0.1)	1821	0 (0.0)	
Influenza B	783	0 (0.0)	783	0 (0.0)	
2009 H1N1	483	2 (0.4)	221	0 (0.0)	

High levels of resistance to the adamantanes (amantadine and rimantadine) persist among 2009 H1N1 and A (H3N2) viruses (the adamantanes do not have activity against influenza B viruses). Antiviral treatment as early as possible with oseltamivir or zanamivir is recommended for patients with confirmed or suspected influenza who have severe, complicated, or progressive illness; who require hospitalization; or who are at

greater risk for influenza-related complications. Additional information treatment and chemoprophylaxis of influenza virus infection with antiviral agents is available at http://www.cdc.gov/flu/antivirals/index.htm.

Institutional Influenza Outbreaks Reported

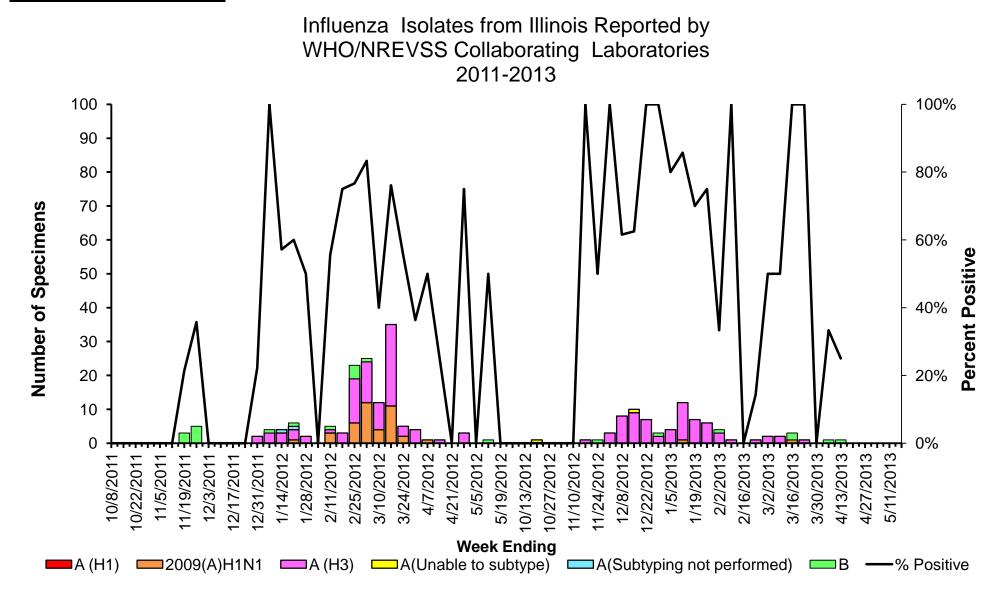
One institutional influenza outbreak in region 7 was reported the week ending April 13, 2013.

Number of Institutional Influenza Outbreaks Reported ■ Number of ILI Outbreaks 35 30 No. of Outbreaks Reported 25 20 15 10 5 5/18/2013 1/21/2012 2/2/2013 3/31/2012 5/5/2012 10/20/2012 11/24/2012 12/29/2012 4/13/2013 10/8/2011 11/12/2011 12/17/2011 2/25/2012 3/9/2013 **Week Ending**

IDPH, Immunization Section Regional Map



Weekly Viral Subtype



Resources

- Centers for Disease Control and Prevention Influenza Website: http://www.cdc.gov/flu/
- Immunization Action Coalition Website: http://immunize.org/
- IDPH Website: http://www.idph.state.il.us/flu/surveillance.htm
- ACL Clinical Laboratory Respiratory Panel: http://www.acllaboratories.com/
- St Louis Children's Hospital Clinical Laboratory Respiratory Panel: http://www.stlouischildrens.org/health-care-professionals/clinical-laboratories